

Address: Whiteacres, Whetstone Leicester, LE8 6ZG 0116 284 9900 | Orders@oem.co.uk | www.oem.co.uk

IDEM STAINLESS STEEL IP69K GUARD LOCKING SWITCH KL3-SS-P2L

205022HF KL3-SS-P2L 1/2NPT 24v - HF Actuator

- Power to lock; spring to unlock mechanism
- · Slim stainless steel body
- · Suitable for applications where immediate unlocking is required
- IP69K enclosure protection
- 8 actuator entry positions





PRODUCT DESCRIPTION

The KL3-SS-P2L Series Guard Locking switches have a slim stainless steel 316 body design and have been developed with a holding force of 2000N to keep large guard doors closed until hazards have been removed.

They are Power to Lock - Spring to Unlock - suitable for applications where immediate unlocking is required at removal or loss of power. They are NOT suitable for machines with a running down time).

The Stainless Steel 316 housing provides a durable robust hold closed. Flexible actuators are available to aid where some alignment is a problem.

IP69K enclosure protection is maintained by a double seal lid gasket design and metal fixings.

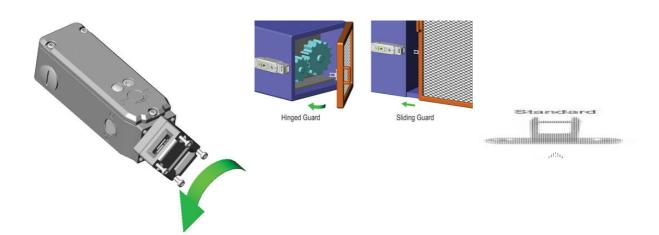
They have a slim profile and are designed to fit on 50mm (2") frame sections or to applications where space is restricted.

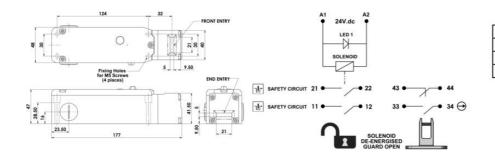
The head will rotate to provide up to 8 actuator entry positions.

TECHNICAL DATA

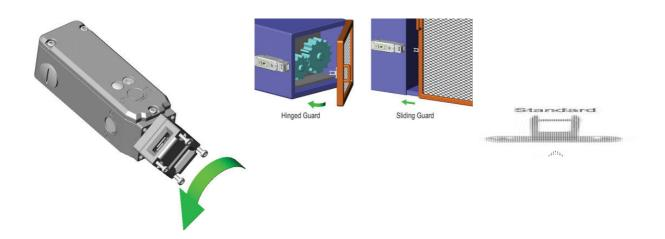
Actuator	Heavy duty flexible	
Annual usage	8 cycles per hour/24 hours per day/365 days	
Approvals	ISO 13849-1, ISO 14119, EN60204-1, EN62061, EN60947-5-1, UL 508	
Conduit entry	1/2" NPT	
Contact type	2NC safety circuits, 1NC 1NO auxiliary circuits - actuator/door status	
Contacts	3NC 1NO	
Head material	Stainless steel 316	
Holding force (F1Max)	3000 N	
Housing material	Stainless steel 316	

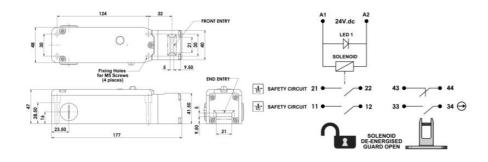
IP class	IP69K	
Manual operation	Manual release lid only	
Maximum approach / withdrawal speed	600 mm/s	
Mechanical reliability B10d	2.5 x 10 ⁶ operations at 100mA load	
Mounting	4 x M5	
MTTFd	356 years	
Operating temperature	-2540°C	
PFHd	3.44 x 10 ⁻⁸	
PL	e acc. ISO13849-1	
Rated insulation voltage	600V ac	
SIL	3 acc. EN62061	
Solenoid Voltage	24V dc	
Thermal current (Ith)	5 A	
Travel for positive opening	10 mm	
Utilisation category	AC15, A300, 3 A	
Withstand voltage	2500V ac	





6.0 5.0		0mm	
11/12	Open	Solenoid Energised	
21/22	Open	Solenoid Energised	
33/34	Open	Tongue Inserted	
43/44	Open	Tongue Inserted	





6.0 5.0				
11/12	Open		Solenoid Energised	
21/22	Open		Solenoid Energised	
33/34	Open		Tongue Inserted	
43/44		Open	Tongue Inserted	