

OEM Automatic Ltd Address: Whiteacres, Whetstone Leicester, LE8 6ZG 0116 284 9900 | Orders@oem.co.uk | www.oem.co.uk

IDEM KLP-P2L LOCKING SWITCH

201021HFH KLP-P2L M20 24v - HFH actuator

- Electric locking
- 8 key entry positions
- LED indicator
- Locking force up to 1800 N
- Slim housing 46 mm x 160 mm





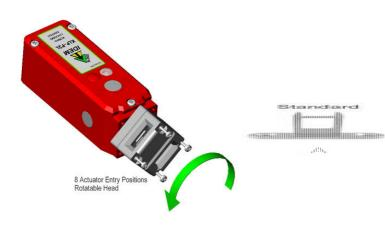
PRODUCT DESCRIPTION

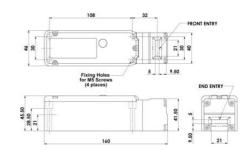
Locking switch with locking SEZYLOCK KLP-P2L, made of plastic (polyester), with locking force up to 1800N. The breaker head is made of stainless steel. The switch has 1 LED, which shows the status of the solenoid. It also has a rotatable head, which provides 8 key entry positions for easy and flexible mounting. The KLP-P2L breaker has a standard distance between the fixing holes - 30 mm. The switch is available in the version: voltage locking.

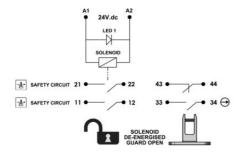
TECHNICAL DATA

| Actuator | Heavy duty s/steel |
|-------------------------------------|--|
| | neavy duty s/steel |
| Annual usage | 8 cycles per hour/24 hours per day/365 days |
| Approvals | ISO 13849-1, ISO 14119, EN60204-1, EN62061, EN60947-5-1, UL 508 |
| Conduit entry | M20 |
| Contact type | 2NC safety circuits, 1NC 1NO auxiliary circuits - actuator/door status |
| Contacts | 3NC 1NO |
| Head material | Stainless steel 316 |
| Holding force (F1Max) | 2000 N |
| Housing material | Polyester |
| IP class | IP67 |
| LED indication | LED status of solenoid power |
| Maximum approach / withdrawal speed | 600 mm/s |
| Mechanical reliability B10d | 2.5 x 10 ⁶ operations at 100mA load |

| Mounting | 4 x M5 | |
|-----------------------------|-------------------------|--|
| MTTFd | 356 years | |
| Operating temperature | -2540°C | |
| PFHd | 3.44 x 10 ^{−8} | |
| PL | e acc. ISO13849-1 | |
| Rated insulation voltage | 600V ac | |
| SIL | 3 acc. EN62061 | |
| Solenoid Voltage | 24V dc | |
| Thermal current (Ith) | 5 A | |
| Travel for positive opening | 10 mm | |
| Utilisation category | AC15, A300, 3 A | |
| Withstand voltage | 2500V ac | |

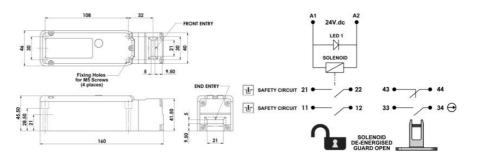






| | 6.0 | 5.0 Or |
|-------|------|---------------------|
| 11/12 | Open | Solenoid Energised |
| 21/22 | Open | Solenoid Energised |
| 33/34 | Open | Tongue Inserted |
| 43/44 | 0 | pen Tongue Inserted |







| | 6. | 0 5.0 | |
|-------|------|-------|--------------------|
| 11/12 | Open | | Solenoid Energised |
| 21/22 | Open | | Solenoid Energised |
| 33/34 | Open | | Tongue Inserted |
| 43/44 | | Open | Tongue Inserted |