0116 284 9900 | Orders@oem.co.uk | www.oem.co.uk

# \*DIDOJATAGO

# **DATALOGIC DS2100N LASER SCANNER**

Industrial Laser Scanner

DS2100N-2204 High resolution, RS232/485, Linear, High performance

- Maximum Resolution Up To 0.12mm
- Scan rate 500 to 1000 Scans/sec
- Multilabel Reading
- Advanced Code Reconstruction



## PRODUCT DESCRIPTION

DS2100N has been developed for ease of use, while at the same time offering outstanding read performance. DS2100N is equipped with the innovative X-PRESS™ interface which facilitates installation and maintenance. Together with the high-performance optics and built-in code reconstruction, ACB™, high read capacity is guaranteed.

X-PRESS™ Datalogic's innovative X-PRESS™ interface is designed to simplify and facilitate installation and maintenance. Status and diagnostic information are displayed clearly on the reader by means of 5 LEDs. The multifunction button on the reader allows easy calibration of settings such as read range, read distance and code learning.

### ACB™ (Advanced Code Builder)

Advanced Code Builder permits reading of damaged codes by linking together two parts of a code. ACB™ is effective when you want to read low-height codes, damaged codes and poorly printed codes.

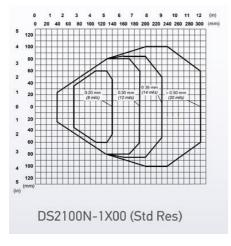
## Genius™


Windows-based configuration program which offers a simple way of installing the reader and using functions such as remote control, software update or

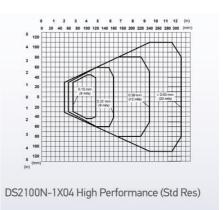
# **TECHNICAL DATA**

1D Code types	Code 2/5, Code 39, Code 93, Code 128, EAN128, Codabar, Pharmacode, Plessey, ISBT128, UPC/EAN
Digital inputs	2
Digital outputs	2
Dimension (mm)	84 x 68 x 34
Distance max	300 mm
Distance min	50 mm
Integrated communication interface	RS232/RS422/RS485, Aux RS232, ID-NET RS485

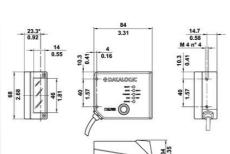
IP class	IP65
Material of body	Aluminium
Multi label reading	Yes
Optics	Linear
Power consumption	4 W
Programming options	X-PRESS™ Human-machine interface, Genius™ (windows based) SW
Read speed	1000
Readable code types	1D / Linear Codes
Resolution	0.12mm
Supply voltage	10-30 V DC
Temperature operational max	45 °C
Temperature operational min	0 °C
Weight	330 g








	0	10	20	30	40	50	60	70	80	90	100	110	120	130	(mm
6	ıF	H		Ŧ	H	H	H	H	H	H	H	П	H	H	H.
2 5			ш			H	H		Ħ			Ħ	Н	#	Ħ
4	, =						4								Н
3								Н	V	1		H	$^{+}$	$\pm$	Н
1 2	-	Н		+	Н	Н	Н	Н	Н	Н	Н	Н	0.20 (8 m	mm	Н
	-			+	H	Н		н	П		Н	X	H	ΪF	H
1							(5)	mm-		н	П,	4	Ħ	#	Ħ
0	1								N		П	$\Box$			Ħ
1	0						Н	Н	+		H		Н	+	Н
2	0 -	Н		+	Н	Н	Н	Н	Н	Н	Н	X	Н	H	Н
3	0			-	H	U		н	J	Η,	П	H,	0.15	mm_	Ħ
4	0						V			1	1	Ħ	100	1	Ħ
, 5	. =									$\top$			Ш		Ħ
6	-	Н		$\pm$	Н	Н	Н	Н	H	+	+	H	$^{+}$	+	Н
fm		ш				ш	ш		ш	ш		ш	ш	11	
n)															





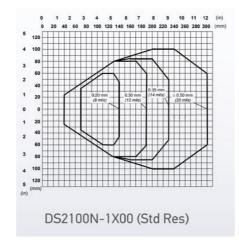
#### POWER

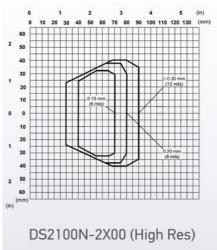


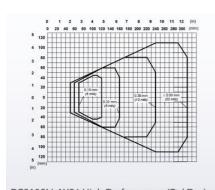
Figure 98 - M12 A-Coded 5-pin Male Power Connector

		Power Connector Pinout	
Pin	Name	Function	
1	Vdc	Power supply input voltage +	
2	NC	Not Connected	
3	GND	Power supply input voltage -	
4	NC	Not Connected	
5	NC	Not Connected	

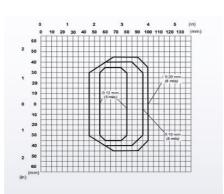
The CS-A1-02 or AS-I accessory power cables can be used to connect to the power source







DS2100N-1X04 High Performance (Std Res)



DS2100N-2X04 High Performance (High Res)



#### Figure 97 - M12 D-Coded 4-pin Female Profinet-IO Network Connects

	On-Board	Ethernet Network Connector Pinout	
Pin	Name	Function	
1	TX+	Transmitted data (+)	
2	RX+	Received data (+)	
3	TX -	Transmitted data (-)	
4	RX -	Received data (-)	

#### POWER



Figure 98 - M12 A-Coded 5-pin Male Power Connector

Power Connector Pinout				
Pin	Name	Function		
1	Vdc	Power supply input voltage +		
2	NC	Not Connected		
3	GND	Power supply input voltage -		
4	NC	Not Connected		
5	NC	Not Connected		

The CS-A1-02 or AS-I accessory power cables can be used to connect to the power source.