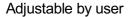


0116 284 9900 | Orders@oem.co.uk | www.oem.co.uk

### SUCO 0510/0511 NPT1/4 ELECTRONIC PRESSURE SWITCH



0510401092010 NO, 0 - 40 Bar, NPT 1/4, EPDM, Deutsch DT04-3P

- Single Switch Point
- Small & Compact
- Ceramic Sensor
- Stainless Steel Housing

#### PRODUCT DESCRIPTION

The SUCO 0510/0511 series combines a compact stainless-steel (AISI 303) hex-24 housing with a high-performance ceramic thick-film sensor, offering exceptionally reliable, switchable pressure monitoring. Users can adjust the switching point and hysteresis on-site, covering ranges from just 0-2 bar up to 0-600 bar, with dual output configurations (NO or NC, PNP 500 mA capability), and visual LED status indication for easy diagnostics. They're designed to withstand overpressure of up to 2× rated pressure and meet IP67 protection when paired with sealed connectors. Installation versatility is further enhanced by an array of electrical (AMP Superseal, Deutsch, DIN, M12, cable) and process (1/4-inch NPT, BSP, UNF, metric) connection options. This series is ideal for OEM and industrial systems that require compact, field-adjustable pressure monitoring. It excels in hydraulic and pneumatic applications-such as construction equipment, material handling, and mobile machinery-where ruggedness and precision under harsh conditions are essential. The ceramic sensor resists corrosion and is unaffected by contact wear, making it suitable for systems with vibration, fluid contamination, or washdown environments. With its PNP switching logic and adjustable hysteresis, it integrates smoothly into PLCs or relay-based controls for safety interlocks, pressure alarms, or automated shutdowns. Its robust overpressure tolerance and durable housing also make it a solid choice for mobile hydraulics and fluid processing where long-term reliability is critical.

# **TECHNICAL DATA**

#### **GENERAL DATA**

Adjustment range max	40 bar			
Adjustment range min	0 bar			
Electrical connection	Deutsch DT04-3P			
Process connection	1/4 NPT			
Function	Normally open (SPST)			
Output	PNP			
Burst pressure	140 bar			
Pressure max	100 bar			



## **TEMPERATURE & MATERIALS DATA**


Temperature of media from	-30 °C				
Temperature of media to	125 °C				
Temperature ambient from	-30 °C				
Temperature ambient to	100 °C				
Material of body	Stainless steel 1.4305				
Material of wetted parts	EPDM, Stainless steel 1.4305				
Material membrane	EPDM				


## ADDITIONAL DATA

Supply voltage dc max	32 V DC
Supply voltage dc min	9.6 V DC
Pressure rise	≤ 1 bar/ms
Switching time	< 4 ms
Switching point adjustment range	3100 % of adjustment range(full scale), set at factory
Weight	80 g

# SAFETY & APPROVALS

IP class	IP67, IP6K9K
Hysteresis	298% full scale, programmable at factory (maximum tolerance $\pm 1.0\%$ of adjustment range nominal pressure)
Shock resistance	500m / s <sup>2</sup> ; 11 ms half sine wave; DIN EN 60068-2-27
Vibration resistance	20g: 42000 Hz sine wave, DIN EN 60068-2-6
EMC	EMC 2014/30/EU; EN 61000-6-2:2005; EN 61000-6-3:2007
Accuracy	±0.5 % of adjustment range (Full scale) at room temperature
Long term stability	±0.1 % of adjustment range (full scale) per year
Mechanical life expectancy	5,000,000 pulsations at rise rates to 1 bar/ms nominal pressure
Repeatability	±0.1 % of adjustment range (full scale)







DIN EN 175301-803-A		MI12 - DRN E	N 61078-2-101 A	150 15	170-41-41
2		1		1	
Pei	Avagoment	Per	Assgrment	Per	Asignher
	Que -	1	044	1	(6+
1	Get	2	HE .	12	NC Grid
1	N <sub>rd</sub>		Gent	1	- Land
	PUL		212		2 SPORTINE
	that sign both				
x - 77 mm	art-opicadet		S4mm	<b>x</b> = 56 mm	
Order n	umber 013	Order n	umberi 003	Order mumber: 004	
AMPSu	perieal 1.5*	Deutse	h DTO4.3P		
Pn 1 2	Avagement Unit Grid Unit	Pn A B C	Assgoment SVP Grid Nas		
	P(7	16	alexa.		
<b>x</b> = 65 mm		$\mathbf{x} \sim 0.1 \ \mathrm{even}$			
Order n	umber: 007	Ovder a	umber 019		
		Laboration Stationaria Balancia			arris.
and the second					
Thread code: 41			Thread code: 00		





